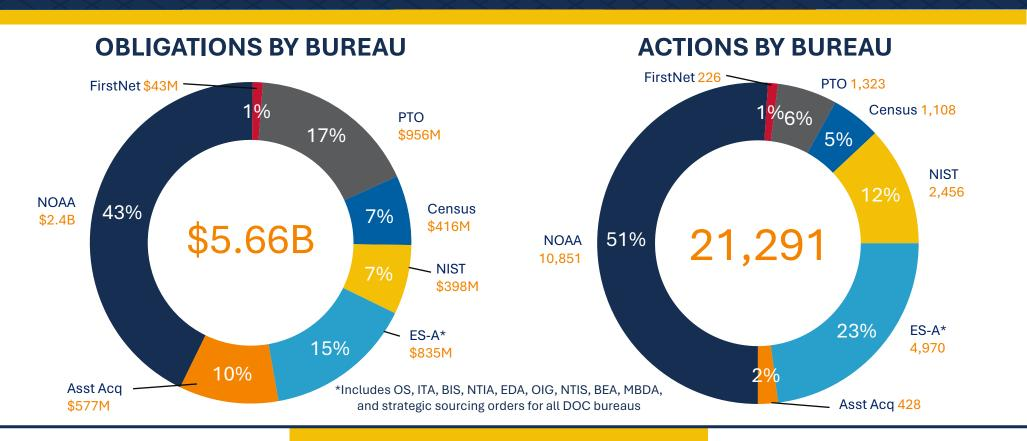
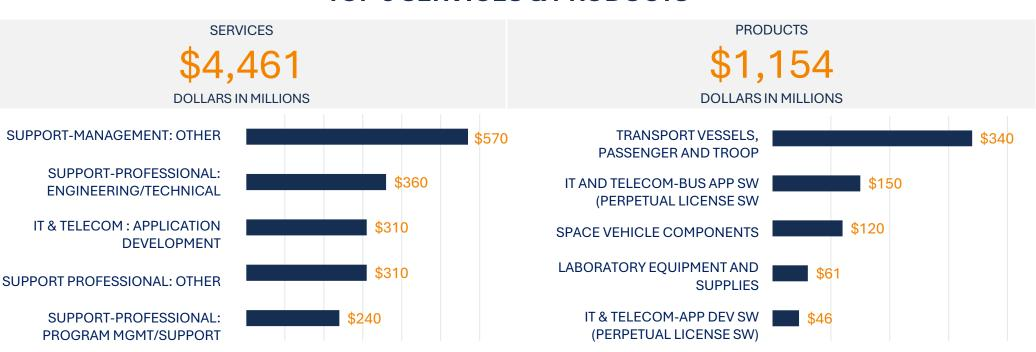
# Department of Commerce FY2023 Procurement



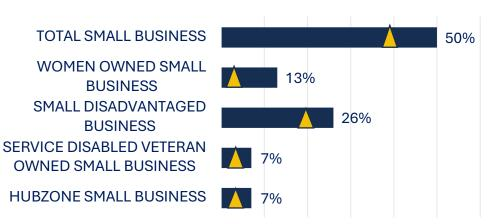
## **TOP 5 SERVICES & PRODUCTS**



### TOP TEN VENDORS: \$1.60B



#### **SMALL BUSINESS**





**CATEGORY MANAGEMENT** 

Tier 2SB

\$722

70.6%

Achieved

Tier 2

\$1,200

\$3.3 B

**SUM Tiers** 

BIC

\$902

DOLLARS IN MILLIONS

70%

Target

Tier 1 \$318 \$1.4 B

Unmanaged

Tier 0

\$1,400

Tier 1SB

\$114

0% 10% 20% 30% 40% 50% 60%

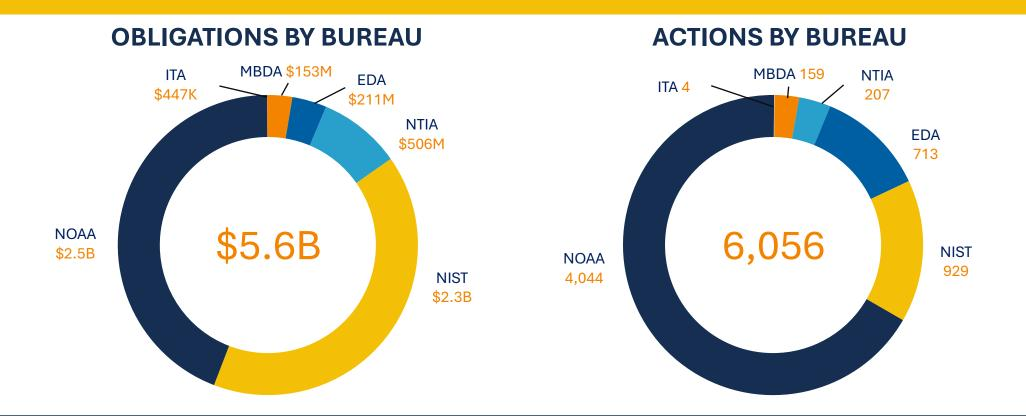
Goal ■ Achievement

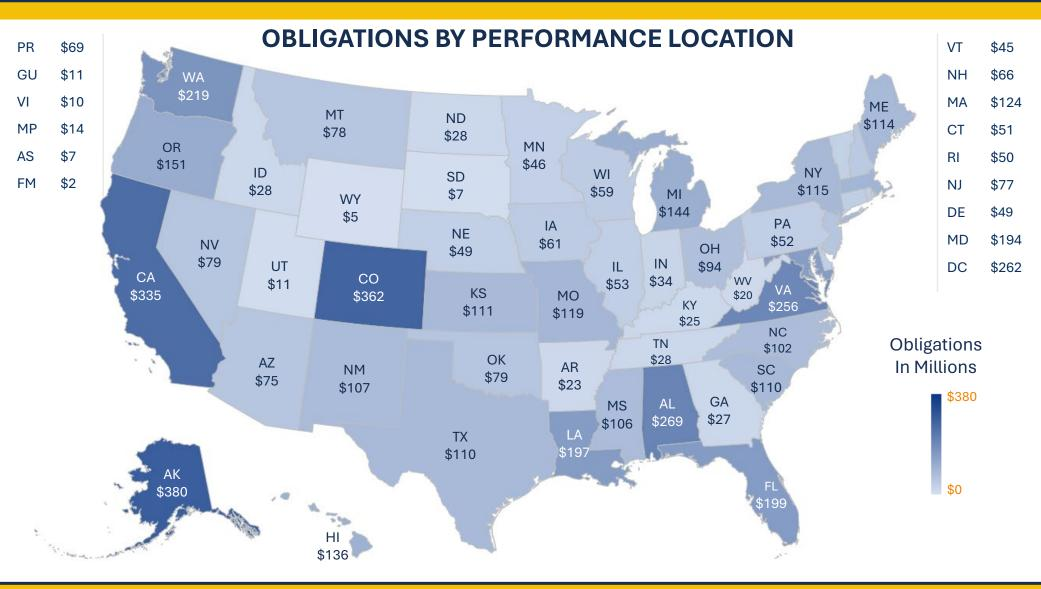


Creating the conditions for economic growth and opportunity for all communities

Source: Provisional FPDS-NG data as of November 30, 2023; Numbers are rounded

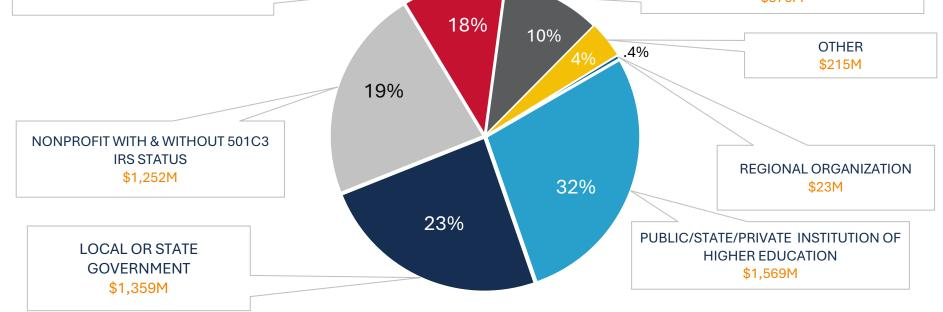
# Department of Commerce FY2023 Financial Assistance





### **RECIPIENT TYPE**

FOR PROFIT ORGANIZATION \$604M INDIAN/NATIVE AMERICAN OR TRIBAL RELATED ENTITY \$576M



## Creating the conditions for economic growth and opportunity for all communities

Source: Provisional USASpending data as December 12, 2023; Numbers are rounded